

WELCOME TO THE UNIVERSITY OF PADUA!

PhD Office

Ufficio Dottorato di Ricerca





- 1. PRE-ENROLMENT PROCEDURE
- 2. VISA APPLICATION



ADMISSION @ UniPD



PRE-ENROLMENT @ Universitaly



APPLICATION FOR A STUDY VISA@ Italian Embassy/Consulate



ARRIVAL IN PADUA



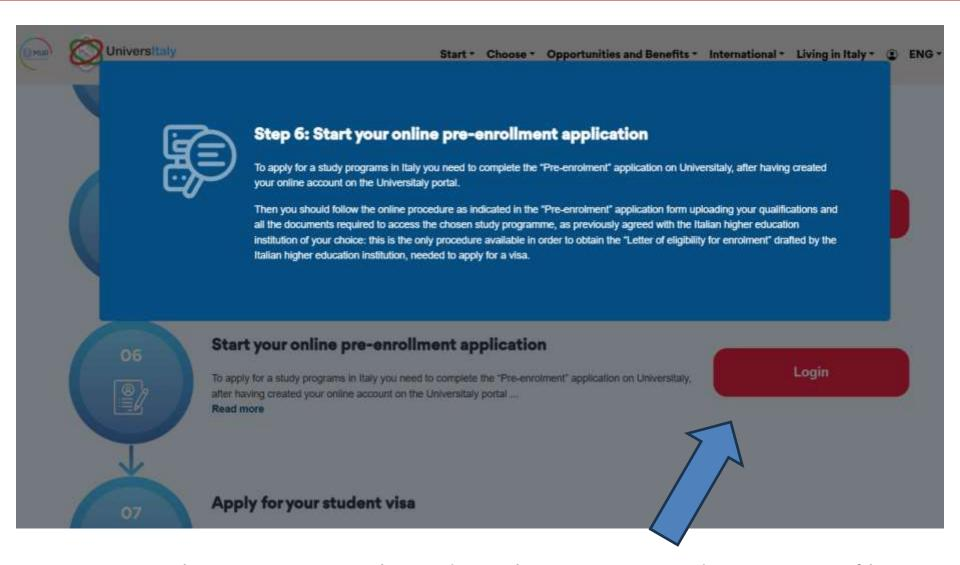


ONLINE

on **Universitaly** website

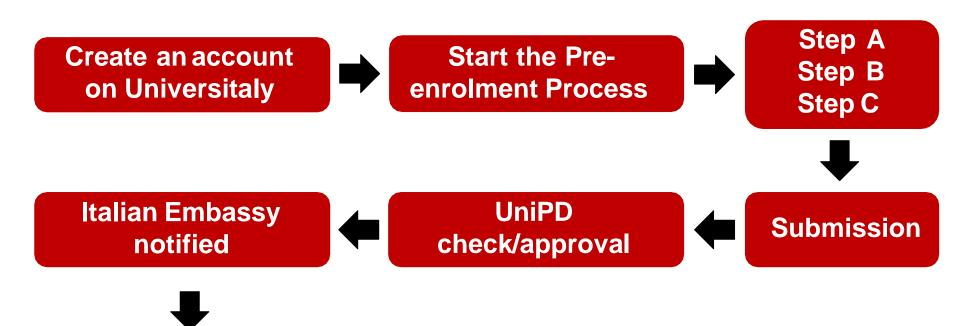
Only the students who have successfully pre-enrolled can apply for a study visa!





Login in with your Universitaly credentials or register and create a profile

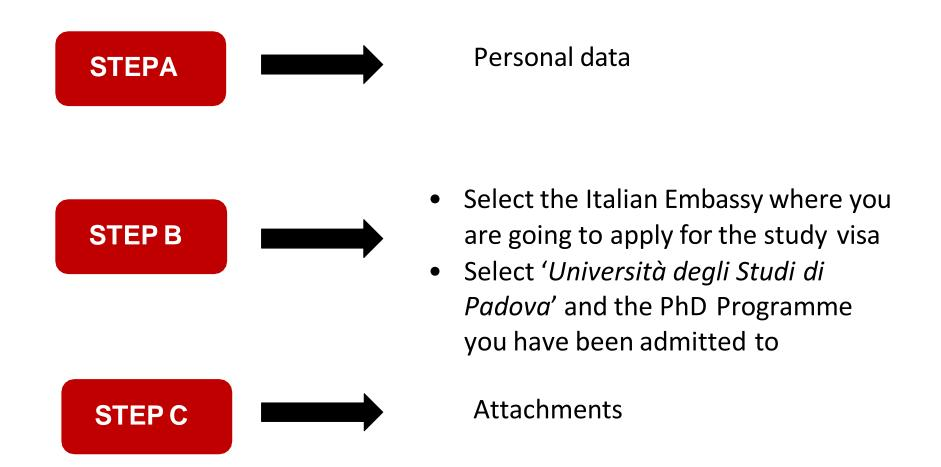




Contact the Italian
Embassy to start
the Study visa
application

The sooner, the better!







STEP A

2024/2025	<u>**</u> *
Personal data i	
Name (including your middle names)	Surname
Birth Date	Gender
Country of birth	Town/City of birth
Current Citizenship 1	Current Citizenship 2
Current Citizenship 3	



Street	Number
via curato 14	12
Country	Town/City
TALY	CENTO
ZIP Code	Additional address information
14042	Additional address information
Contacts	
Telephone	E-mail
talian tax code: ONLY if you have one (optional)	
/D01/01/00/00/00/00/00/00/00/00/00/00/00/0	

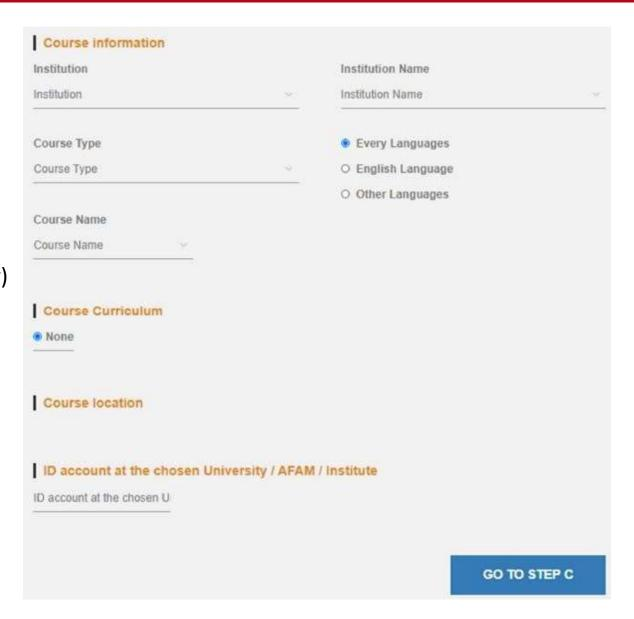


STEP B

Passport number		Expiry date	100
Passport number		Expiry date	
Upload a passport size picture of your fac	ce	Upload your valid passport	
Scegli file Nessun file selezionato		Scegli file Nessun file selezionato	
Country			
A CONTROL OF THE CONT			
ARGENTINA Where will you apply for a visa?	~		
Control Control Control Control	~		
ARGENTINA Where will you apply for a visa?			



At the voice «course name», please write the name of the PhD course and not the curriculum (if any)



- Visa Application Where will you apply for the visa?
 You must check the list of Italian Consulates and Embassies and choose the one indicated for your city of residence https://vistoperitalia.esteri.it/home/en
- Course Type
 PhD Course

➤ ID account at the chosen University: Leave it empty



STEP C

prova, Qualification: Diploma Supplement 🕹		
	o the chosen course, according to the information provided by translations and supporting documents and language	
Jpload qualification	Qualifications and language certificates	
Sceptifile Nessun file selezionato	Qualifications and language certificates	
Qualification name		
UPLOAD QUALIFICATION		





As you have already submitted your application to the University of Padua,

you do not need to upload any qualification or document on UNIVERSITALY



You can submit the pre-enrolment form without any attachments

You just have to upload the passport in **Step B**

VISA PROCEDURE

APPLY FOR A STUDY VISA

- As soon as you finalize the pre-enrolment procedure, you need to apply for an entry visa (Type D – immatricolazione/enrolment).
- Check with the Italian Embassy/Consulate of your country of residence (<u>full list</u>) the detailed procedure.
- If you are a **permanent resident** of another **European Union** Member State and have a valid European Residence Permit, please contact the Italian Embassy/Consulate of your country of residence



STUDY VISA REQUIREMENTS

You are required to:

- hold a valid passport, recognised by the Italian Authorities and valid for at least three months subsequent to your planned period of stay in Italy;
- have adequate means of subsistence for the whole duration of your stay in Italy;
- prove your availability of financial means for repatriation;
- prove suitable accommodation in Italy;
- prove an adequate **health insurance** coverage;
- meet other country-specific requisites.







Once you obtain your study visa we will be glad to welcome you in Padua!

SAOS will support you in preparing and submitting the Italian Residence Permit application.

Remember to bring all the original documents with you!





www.unipd.it/en

0

Instagram: unipd



Telegram: https://t.me/phdunipd



Email: phd.application@unipd.it

We look forward to meeting you in Padua!

