

WELCOME TO THE UNIVERSITY OF PADUA!

PhD Office
Ufficio Dottorato di Ricerca





- 1. PRE-ENROLMENT PROCEDURE
- 2. VISA APPLICATION



ADMISSION @ UniPD



PRE-ENROLMENT @ Universitaly



APPLICATION FOR A STUDY VISA@ Italian Embassy/Consulate



ARRIVAL IN PADUA



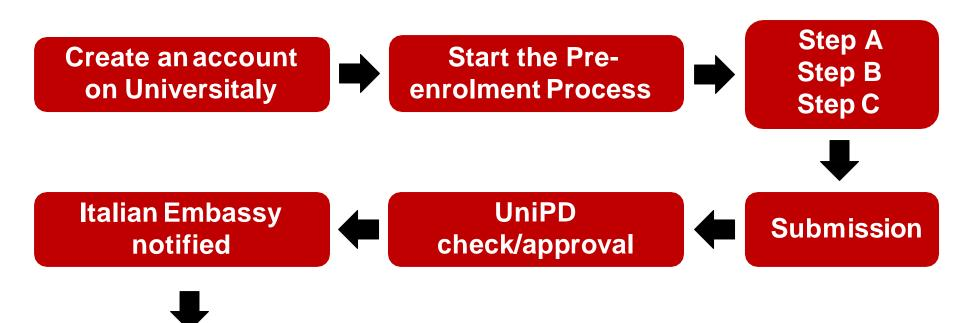


ONLINE

on **Universitaly** website

Only the students who have successfully pre-enrolled can apply for a study visa!

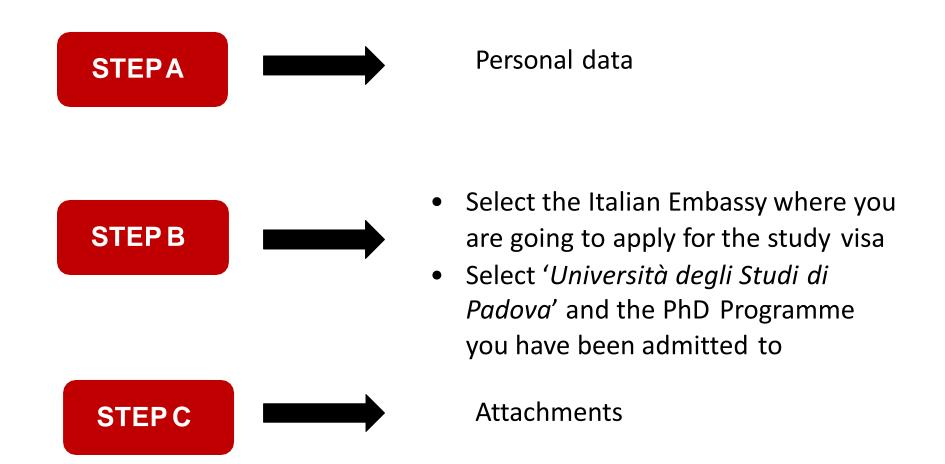




Contact the Italian
Embassy to start
the Study visa
application

The sooner, the better!







STEP A

2023/2024			
Personal data			
Name		Surname	
Name		Surname	
Birth Date		Gender	
17/11/1981	25	М	V
Country of birth		Town/City of birth	
ITALY		CENTO	
Current Citizenship 1		Current Citizenship 2	
AFGHANISTAN	~	HONG KONG	v
Current Citizenship 3			
Current Citizenship 3			



Street	Number
via curato 14	12
Country	Town/City
TALY	CENTO
ZIP Code	Additional address information
44042	Additional address information
Contacts	
Telephone	E-mail
Italian tax code: ONLY if you have one (optional)	

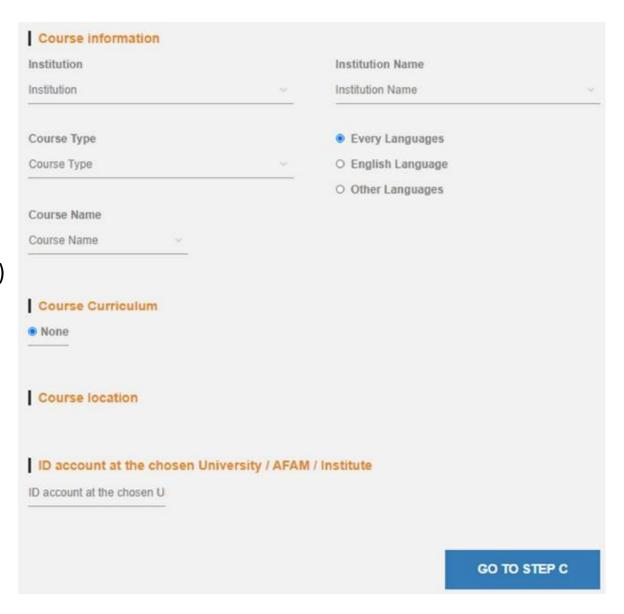


STEP B

Passport number	Expiry date
Passport number	Expiry date
Upload a passport size picture of your face	Upload your valid passport
Scegli file Nessun file selezionato	Scegli file Nessun file selezionato
Visa Application (2) Country	
Country	
Country ARGENTINA	
Country	
Country ARGENTINA Where will you apply for a visa?	



At the voice «course name», please write the name of the PhD course and not the curriculum (if any)



- Visa Application Where will you apply for the visa?
 You must check the list of Italian Consulates and Embassies and choose the one indicated for your city of residence https://vistoperitalia.esteri.it/home/en
- Course Type
 PhD Course

➤ ID account at the chosen University: Leave it empty



STEP C

by the institution of higher education, with any tracertificates. Upload qualification	chosen course, according to the information provided anslations and supporting documents and language
	Overlife and an end becomes anytificates
	Qualifications and language certificates
Scegli file Nessun file selezionato	Qualifications and language certificates
Qualification name Qualification name	
UPLOAD QUALIFICATION	





As you have already submitted your application to the University of Padua,

you do not need to upload any qualification or document on UNIVERSITALY



You can submit the pre-enrolment form without any attachments

You just have to upload the passport in **Step B**

VISA PROCEDURE

APPLY FOR A STUDY VISA

- As soon as you finalize the pre-enrolment procedure, you need to apply for an entry visa (Type D – immatricolazione/enrolment).
- Check with the Italian Embassy/Consulate of your country of residence (<u>full list</u>) the detailed procedure.
- If you are a **permanent resident** of another **European Union** Member State and have a valid European Residence Permit, please contact the Italian Embassy/Consulate of your country of residence



STUDY VISA REQUIREMENTS

You are required to:

- hold a valid passport, recognised by the Italian Authorities and valid for at least three months subsequent to your planned period of stay in Italy;
- have adequate means of subsistence for the whole duration of your stay in Italy;
- prove your availability of financial means for repatriation;
- prove suitable accommodation in Italy;
- prove an adequate health insurance coverage;
- meet other country-specific requisites.







Once you obtain your study visa we will be glad to welcome you in Padua!

SAOS will support you in preparing and submitting the Italian Residence Permit application.

Remember to bring all the original documents with you!





www.unipd.it/en



Instagram: unipd



Email: phd.application@unipd.it

We look forward to meeting you in Padua!

